# 1. Underground Railroad **Education Center**


Here is where you enter the Museum, pay admission, and see the exhibit, Free & Safe: The Underground Railroad in Vermont. Rest rooms and the Museum gift shop are also located here.

#### 2. Main House

Like many historic houses, the farmhouse at Rokeby grew several times over the years. The original structure, at the back, was built by the Dakin family in the late 1780s and purchased by the Robinsons in 1793. They added the large, Federal Style front block in 1814. The change in the roof line you see from the front of the house marks the last addition, made in 1893. Only one room down and one room up, the extra space housed the town clerk's office.

# 3. Sheep Barn and Sheep Dip

Rokeby's sheep dip is a rare physical survivor of the "golden age" of sheep farming in Vermont. The Robinson family took advantage of this natural rock formation to build the dam that you see. A stream of water once flowed over the top of the dam and onto the animals who were herded below, something like a "sheep shower." Animals were cleaned this way each spring to make the shearing easier.



#### 4. Tourist Cabin

A tourist cabin is certainly unexpected on a traditional farmstead, but like many Vermonters, the Robinsons started a tourist boarding business in the 1920s to supplement their farm income. This little cabin was built sometime in the 1930s to add to the sleeping rooms already available in the house. Then, as now, thousands of visitors drove up from the cities and suburbs of New York and southern New England to take in all that Vermont had to offer — pristine mountain views, clean air, sparkling lakes, and working farms.

#### 5. Other House

Known to the Robinsons as the "old house" or "other house," this little structure is all that remains of a once complete house. The original main block extended to the west and was demolished around 1905; you can see it in the photograph on the panel inside. You can also see the tops of some of the foundation stones embedded in the ground. It was used to house hired help and extra guests.

#### 6. Smokehouse

Although it is one of the smallest buildings on the site, this is actually a very large smokehouse, approaching commercial capacity. A smoldering fire was built in the chamber below — you can still see the ash left from many past blazes — and meats were hung in the area above to smoke for days, weeks, or even longer.

# 7. Chicken Coop

This simple, small, shed-roofed coop is typical of many built on farms all over Vermont in the first decades of the 20th century. It is built of machine sawn, dimensional lumber, which tells us it was built in the 20th century. Another clue is in the nails. Modern "wire" nails as they are known, were developed in the last years of the 19th century and, because they were so inexpensive to produce, quickly took over the market. All the nails in the chicken coop are wire nails. Chicken coops were built with large, south-facing windows, as you see, in order to let in the maximum amount of sunshine and keep the hens as warm as possible. The roof slants to create a low north wall with no openings, which also helps retain heat.

## 8. Creamery

Here is where the Robinson's famous "Rokeby butter" was produced. This little creamery may be unique as it houses two distinct eras of technology. To the left of the doorway is an ice house; the opening gives access to the area where blocks of ice were once stored. On the right, a "modern," 1940s refrigerated room fills the back half of the space. It has a heavy, insulated door with a metal plate declaring "Equipped with Kelvinator Electric Refrigeration."

#### 9. Outhouse

This outhouse is a "three seater" — one set lower for a child. The interior walls were papered over in many layers, some of newsprint, but many of 19th-century wallpaper scraps. This was probably done as much to keep the wind out as for the "homey" touch it created. If you look along the bottom trim board on the exterior of the east side you will see hinges. These once secured a catch box that could be removed for emptying.

# 10. Toolshed/Slaughterhouse

The south end of this long, multi-purpose building was used as a toolshed or shop. Farmers or their hands repaired equipment at home, so a toolshed was a necessity on most Vermont farms. The shop could become a focus of activity during the long, slow winter months when there was little to do outside. Those with a talent for wood or metal working might also produce items for sale that could bring in much-needed cash. The space at the opposite end is identifiable as a slaughterhouse by the pulley and hoist for lifting carcasses and the concrete floor with drain for bleeding them. The slaughterhouse complements the smokehouse and indicates that the family was substantially involved in smoking meat. If you look at the back of the toolshed/slaughterhouse, you will see two small, low doors to let fowl in and out. A small room between the two ends of the building once housed turkeys.

## 11. Granary

The Rokeby granary is distinctive because it combines the functions of both granary and corn crib into one structure. The slatted bins that once held corn run along the left hand wall. Unlike the other three walls, this one is sheathed on the exterior with clapboards that have been shimmed to improve air circulation and speed drying of the corn. Other grains were housed in bins on the second floor. Note the pulley above the second-floor door; it was used to hoist heavy sacks of grain up into the loft. Downstairs, on the right side of the granary, you can still see the cloth chutes through which grain would have flowed at feeding time. Unlike other farm structures, the granary was set up off the ground on stone piers to discourage the rodents who would make a feast of the valuable grains stored inside.

# 12. Dairy Barn Foundation

Rokeby's dairy barn was demolished in 1995, approximately 50 years after it ceased to function. You can see from the footprint that it was a large structure: the central, main portion was two-and-a-half stories



high, with hay storage above and stanchions below. It was flanked by smaller, one-and-a-half story ells on either end. The framing members of the main section and west ell were hand-hewn timbers, but the entire barn was sheathed with board showing circular saw marks held in place with wire nails, indicating that it was completely reclad in the late 19th or early 20th century. Like many Vermont dairy barns, this one was built up over time from recycled structures or salvaged parts in response to herd enlargements and the demands of regulation.

## 13. Trailhead for Hiking Trails


Information on Rokeby's hiking trails is available here.

## 14. Brick Academy Foundation

It's hard to believe that such an impressive building once stood where these few foundation stones remain. Much of the history of the Brick Academy, as it was called, has been lost. Established by Rowland

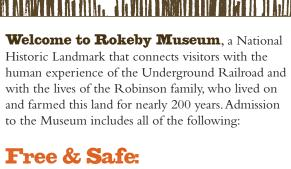


T. Robinson and others in 1839, the school welcomed African-American and white children, both from the area and from New York. Among the black students were the Turpins, children of a freed slave and the wards of a New York Quaker friend who arranged for them to be educated here. An algebra book signed by Henry Turpin remains in the collection. We know the school was disbanded in 1846, although we do not know why. It was used for agricultural storage, especially apples, for many years, and then sold to be dismantled for the brick in the early 1940s.



ROKEBY MUSEUM

4334 ROUTE 7, FERRISBURGH, VERMONT 05456 802.877.3406 • WWW.ROKEBY.ORG ROKEBY@COMCAST.NET • K ROKEBY MUSEUM



# Free & Safe: The Underground Railroad in Vermont

This 2,500 square foot exhibit will introduce you to Simon and Jesse — two fugitives from slavery who found shelter here in the 1830s. It traces their stories from slavery to freedom, introduces the abolitionist Robinson family who called Rokeby home, and explores the turbulent decades leading up to the Civil War.

#### **House Tours**

You may see the fully furnished house by guided tour only. Tours are Friday through Monday at 11:30 and 2:00, last about 45 minutes, and begin at the Other House (#5).

# **Grounds and Outbuildings**

Explore the grounds and farmstead on your own. This map will guide you to a dozen historic outbuildings and landscape features.

## **Hiking Trail**

Rokeby's trails traverse more than 50 acres of former farmland and are open daylight hours year round. An accompanying interpretive brochure is available at the trailhead.

## Key

- 1. Underground Railroad Education Center
- 2. Main House
- 3. Path to Sheep Barn and Sheep Dip
- 4. Tourist Cabin
- 5. Other House
- 6. Smokehouse
- 7. Chicken Coop
- 8. Creamery
- 9. Outhouse
- 10. Toolshed/Slaughterhouse
- 11. Granary
- 12. Dairy Barn Foundation
- **13.** Trailhead for Hiking Trails
- 14. Path to Brick Academy Foundation

